GOMMP PRO ADDITIONAL INDICATORS

DOCUMENTATION OF MARKET PROFILE ADDITIONAL INDICATORS

Version 5.6

Copyright Gomex 2020



GOMMPPRO-LEVELS

DESCRIPTION

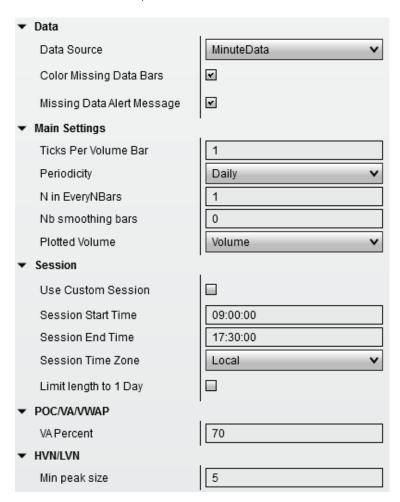
This indicator/study exposes Current POC,VAH, VAL and VWAP as well as previous period POC,VAH,VAL and VWAP

It also exposes HVN/LVN levels , for advanced programmers

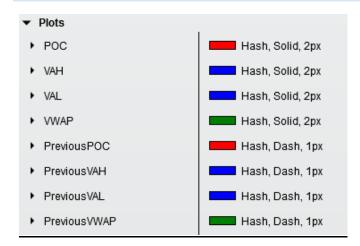


SETTINGS

Same as GomMPPro, see the relevant doc.



EXPOSED PLOTS



Periodicities



CONSTRUCTOR NT7

string sessionEndTimeSerialize, string sessionStartTimeSerialize, GomTZ sessionTimeZone, int ticksPerVolumeBar, t, int nValue, Periodicity period,

string sessionEndTimeSerialize, string sessionStartTimeSerialize, GomTZ sessionTimeZone, int ticksPerVolumeBar,
bool useCustomSession, double vAPercent, int vNSize, ProfileData vT)

Example (check GomMPPrevPOCSampleStrat)

CONSTRUCTOR NT8

Example (check GomMPPrevPOCSampleStrat)

HVN/LVN DATA API

This is intended for advanced developers.

The Levels indicator also exposes HVN/LVN nodes as price lists, allowing the coding of custom indicators using these levels.

The exposed property is names VN, and contains 2 lists: HVNs and LVNs. These lists contains the indicidual prices of the HVN and LVN nodes

So here is how you would iterate through the collections:

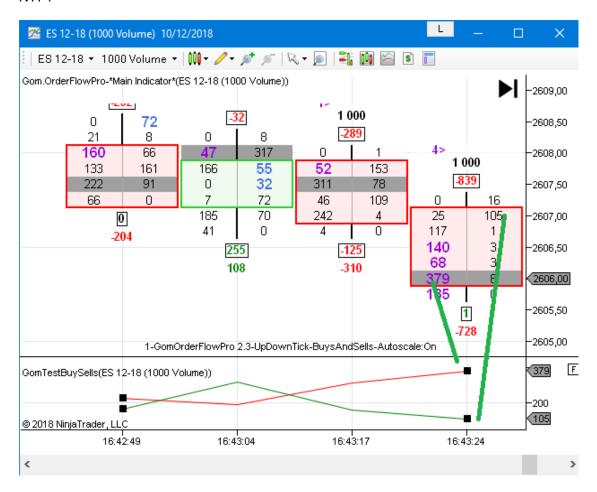
And we show the POC at the end...

2 demo indicators named **GomTestMPLevels.cs** are available in https://www.gomicators.com/download/support-files/.

Result

```
0-15/05/2019 08:05:00
HVNs
12006,5
12010
12011,5
12014
12018
12020
LVNs
12008
12010,5
12013,5
12016
12019,5
POC
12011,5
       ...........
```

NT7:



NT8

